ROJFEFEIA TECHNOLOGY

Be a proud part of history

Norway. Where the urbanity of Europe fades away, leaving you in the vast expanses of the untamed far north. Where Telemark and Nordic skiing isn't only a national sport or recreation – it's essential. For more than half the year, skis are the Nor-man's escape out into the open landscape. And the ski binding is the crucial link, transforming strength to speed and control, opening the gateway to a perfect state of being.

Rottefella crafts the world's most advanced, most winning, Nordic and Telemark ski bindings. We refine and reinvent them – constantly. We distill the skiing insights of our Norwegian heritage into cutting edge ski technology. We have been doing this and only this for more than 80 years. For us, it's not just about better bindings - it's about who we are.

Introducing season 2015/2016



The **Xcelerator Pro Classic**, a binding specially designed for classic cross-country skiing, based on the winning technology of the Xcelerator system.

Rottefella Performance, a binding for those thriving on more pleasure from their skiing activities.

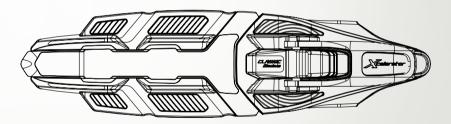
Rottefella Key, the intelligent tool that can mean the difference between an enjoyable or a disappointing skiing experience.



The **Xcelerator Pro Classic**, a binding specially designed for classic cross-country skiing, based on the winning technology of the Xcelerator system.




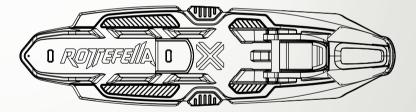






In order to satisfy an ever-increasing throng of leisure-time skiers who want more pleasure from their skiing activities, Rottefella has developed **Rottefella Performance**, a ski binding with models adapted to both the skating and classic style.



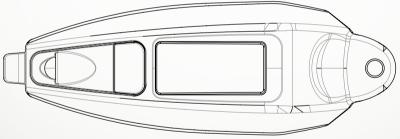








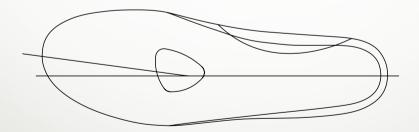
Rottefella Key is the tool that makes adjusting the bindings backwards and forwards on the Rottefella NIS system a very simple task. Both the skiing experience and the characteristics of the kick/glide zone alter according to where you are positioned on your skis.








Rottefella Insoles was launched in 2013 as the first range of specialized insoles for cross-country skiing. In a design that embodies the Rottefella philosophy of making skiing better, faster and far more comfortable. Become part of the Rottefella future with Rottefella Insoles for cross-country skiing.





Rottefella philosophy

Rottefella's development philosophy is based on the body best utilising its full potential when in a neutral position, in other words, when standing flat. With the foot in as flat a position as possible - in the shoe and on the ski - the skier's hips are positioned further forward, making for greater balance and more thrust to the core musculature.




More Core Power

Rottefella's bindings, insoles and outsoles can then utilise the body's biodynamics to the full, giving greater power bursts and ultimately a much better and more exhilarating skiing experience.



Rottefella Xcelerator System

Integrating Rottefella's philosophy and technology, we have developed the Xcelerator system for speed and precision in skiing. The system comprises mounting plates, bindings, outsoles and insoles, giving the skier a neutral position.







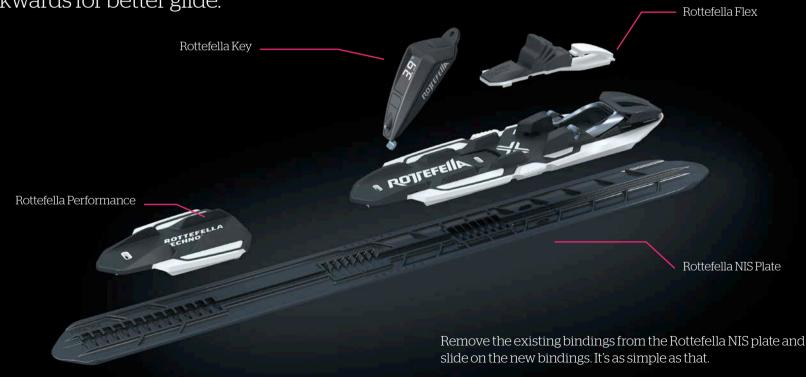
The Xcelerator system offers a range of extras for optimal fine-tuning to the skier's personal style, including the Rottefella flex system which personalises the flex resistance of the bindings to the individual's style and shoe size. Our flexors are available in three different degrees of hardness for both classic and skating.






Rottefella technology

We have developed a complete cross-country skiing system based on Rottefella's philosophy, with bindings, outsoles, insoles and a range of accessories to heighten the skiing experience. With Rottefella technology you can move your binding on the Rottefella NIS Plate to match the snow conditions: forwards for better grip and backwards for better glide.




Rottefella NIS Plate

The system offers the skier a unique opportunity for maximum skiing pleasure by using the Rottefella Key or QuickLock $^{\text{\tiny TM}}$ to quickly and easily move the binding backwards and forwards to Optimise speed and control.



Xcelerator Mounting Plate

The unique Xcelerator Mounting Plate gives cross-country enthusiasts all the benefits of the unique Xcelerator bindings. Compatible with skis without an integrated NIS plate and with rollerskis.



Rottefella QuickLock


Using the Rottefella QuickLock $^{\text{\tiny{TM}}}$, the ski binding can be moved backwards and forwards quickly and easily to optimise weight distribution on the ski without the use of tools. Move forward for better grip or bakwards for better glide.

Rottefella QuickLock:

 $Lift and \, move \, backwards \, for \,$

Rottefella QuickLock:

 $Lift \, and \, move \, forwards \, for \,$



Rottefella Key

The Rottefella Key, with a built-in thermostat and LED light, offers skiers a unique opportunity for maximum performance. Adjust the ski binding backwards or forwards to optimise the weight distribution on the ski.



Rottefella Flexor

Adjust your kick to your preferred ski response simply snapping a softer or harder flexor in place. The flexor should be replaced regularly to maintain its full function: The Rottefella flexor fits all Xcelerator bindings and Rottefella Performance.





Xcelerator Pro Classic

A paradigm within classic skiing

Xcelerator Pro Classic is specially designed for classic cross-country skiing, based on the winning technology of the Xcelerator system. Optimised with just one goal in mind: to make you go faster on your skis, whether you're an elite athlete or just skiing it for leisure.





Xcelerator Pro Classic

A paradigm within classic skiing

Xcelerator Pro Classic is specially designed for classic cross-country skiing, based on the winning technology of the Xcelerator system. Optimised with just one goal in mind: to make you go faster on your skis, whether you're an elite athlete or just skiing it for leisure.

With the unique **QuickLock™** skiers can move their binding to optimise weight distribution on the ski without the use of tools.



>>> The **Ideal Position** between boot and binding enables maximum power transmission in every kick.



Xcelerator Pro Classic

A paradigm within classic skiing

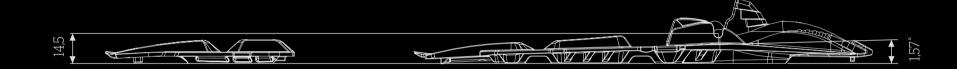
Xcelerator Pro Classic is specially designed for classic cross-country skiing, based on the winning technology of the Xcelerator system. Optimised with just one goal in mind: to make you go faster on your skis, whether you're an elite athlete or just skiing it for leisure.

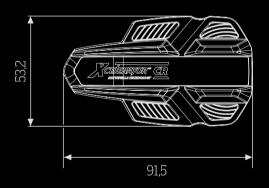
With the unique **QuickLock™** skiers can move their binding to optimise weight distribution on the ski without the use of tools. More rigidity in the material allows for a quicker response and better balance for classic skiler.

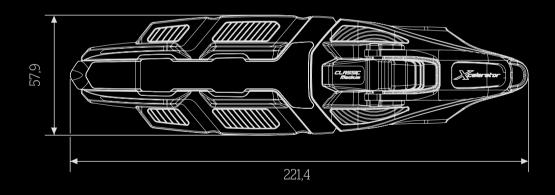
The **Ideal Position** between boot and binding anables maximum power transmission in every kick



Technical specifications







Product	Weight	Length	Width	Shoe size	
Xcelerator Pro Classic	205 g	221 mm	57,7	36-52	





Sales arguments

- Optimal classic performance
- More power with every kick
- **>>** Move binding with QuickLock™
- **Sift** item





Accessorise Xcelerator



Xcelerator Classic Insoles Insoles constructed to maximise power transmission.



Xcelerator Classic Flexor Adjust your kick to performance and snow conditions.



Xcelerator Handles Get a better grip with broader handles and personalise the locking mechanism.



Xcelerator Mounting Plate Upgrade your binding

system to the latest technology, giving you full access to all Xcelerator bindings.

Assortment Xcelerator Pro Classic

Product	EAN	Part number	Box qty.
Xcelerator Pro Classic Bulk	7036370002064	10200168	10
Xcelerator Pro Classic Retail Edition	7036370002170	10200174	5



Xcelerator Pro Skate

The future of skiing

Optimise your skating performance with **Xcelerator Pro Skate**, the binding designed to enable you to skate better and faster and realise your full skating potential.





Xcelerator Pro Skate

The future of skiing

Optimise your skating performance with **Xcelerator Pro Skate**, the binding designed to enable you to skate better and faster and realise your full skating potential.

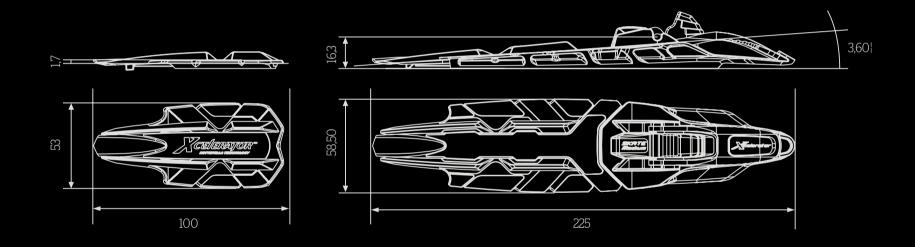
With the unique **QuickLock™** you can move your binding to the perfect position without the use of tools.



The wide housing gives you **optimal transmission of power** from boot to ski and great balance in every kick.



Technical specifications



Product	Weight	Length	Width	Shoe size
Xcelerator Pro Skate	210 g	225 mm	58,5	36-52





Sales arguments

- **>>** Optimal skating performance
- More power with every kick
- **>>** Move binding without tools with QuickLock™
- **Sift** item





Accessorise Xcelerator



Xcelerator Skate Insoles Insoles constructed to maximise power transmission.



Rottefella Skate Flexor Adjust your kick to performance and snow conditions.



Xcelerator Handles Get a better grip with broader handles and personalise the locking mechanism with one of three colours.



Xcelerator Mounting Plate Upgrade your binding system to the latest technology, giving you full access to all Xcelerator bindings.

Assortment Xcelerator Pro Skate

Product	EAN	Part number	Box qty.
Xcelerator Pro Skate Bulk	7036370002057	10200167	10
Xcelerator Pro Skate Retail Edition	7036370002163	10200173	5



Xcelerator Titan

The lightest binding available today

A supreme version of our Xcelerator binding lets the user get all the advantages of the Xcelerator system and uses the highest quality of material available today.

The **titan material** makes this binding the lightest available on the cross-country skiing market today.





Xcelerator Titan

The lightest binding available today

A supreme version of our Xcelerator binding lets the user get all the advantages of the Xcelerator system and uses the highest quality of material available today.

The **titan material** makes this binding the lightest available on the cross-country skiing market today.



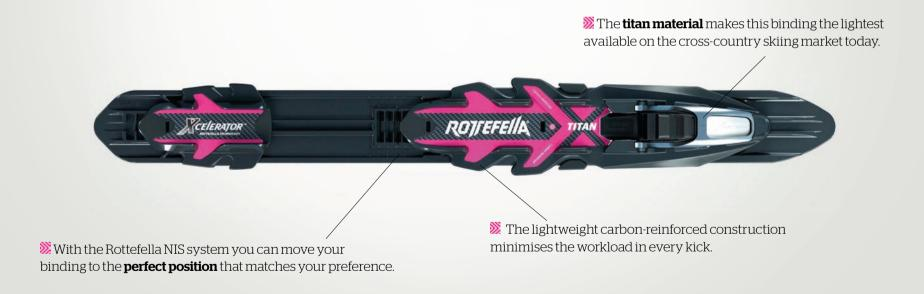
With the Rottefella NIS system you can move your binding to the **perfect position** that matches your preference.



Xcelerator Titan

The lightest binding available today

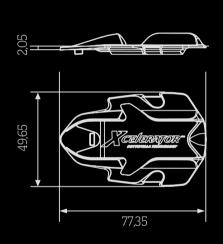
A supreme version of our Xcelerator binding lets the user get all the advantages of the Xcelerator system and uses the highest quality of material available today.

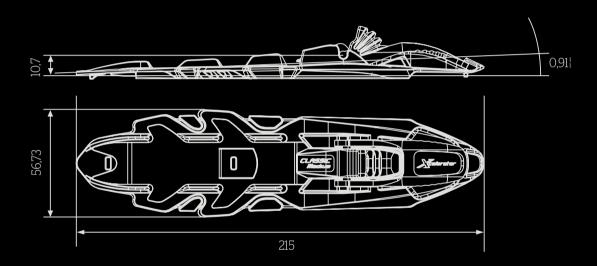






Technical specifications





Product	Weight	Length	Width	Shoe size
Xcelerator Titan	149 g	215 mm	56,7	36-52





Sales arguments

- >> Titan lever
- **X** Carbon reinforced housing
- **>> Optimised** foot position for both classic and skate
- **Sift** item





Xcelerator Accessories



Xcelerator InsolesInsoles constructed to maximise power transmission.



Rottefella FlexorAdjust your kick to performance and snow conditions.



Xcelerator HandlesGet a better grip with broader handles and personalise the locking mechanism with one of three colours.



Xcelerator Skate SpacerConvert your classic skis to skate with Skate Spacer.

Assortment

Product	EAN	Part number	Box qty.
Xcelerator Titan	7036370001319	10200095	1



Xcelerator 2.0

The optimum ski binding for dedicated enthusiasts

Xcelerator 2.0 bindings have benefitted from many years of research into the angles between boot, binding and ski. The product is adapted to the various styles with varying flex.

The reduced weight and low profile give you optimal control and power transfer in every kick.





Xcelerator 2.0

The optimum ski binding for dedicated enthusiasts

Xcelerator 2.0 bindings have benefitted from many years of research into the angles between boot, binding and ski. The product is adapted to the various styles with varying flex.

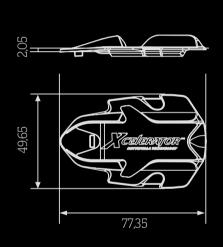
The reduced weight and low profile give you optimal control and power transfer in every kick.

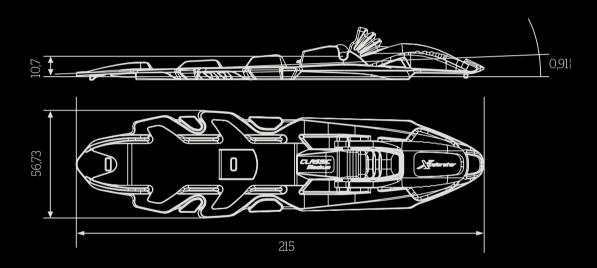


The new construction in advanced materials makes
Rottefella Xcelerator 2.0 an extremly light and strong binding.



Technical specifications





Product	Weight	Length	Width	Shoe size
Xcelerator 2.0	178 g	215 mm	56,7	36-52





Sales arguments

- >>> Technology that wins above all others
- **>>** Optimal foot position
- >>> Optimal power transfer from foot to ski
- **S** Gift item





Xcelerator Accessories



Xcelerator Insoles Insoles constructed to maximise power transmission.



Rottefella Flexor Adjust your kick to performance and snow conditions.



Xcelerator Handles Get a better grip with broader handles and personalise the locking mechanism with one of three colours.



Xcelerator Skate Spacer Optimise your skate skiis to snow conditions.

Assortment

Product	EAN	Part number	Box qty.
Xcelerator 2.0 Skate Bulk	7036370001722	10200153	10
Xcelerator 2.0 Classic Bulk	7036370001739	10200154	10
Xcelerator 2.0 Retail Edition	7036370001708	10200151	5





Xcelerator Woman

A racing binding designed exclusively for women

Xcelerator Woman has all the benefits from the Xcelerator Technology and has an exclusive look with a front lever of 18-carat gold and a stylish colour combination. The binding has two different flexors so that it can be used for both classic and skate style.



The wide housing gives you **optimal transmission of power** from boot to ski, and great balance in every kick.





Xcelerator Woman

A racing binding designed exclusively for women

Xcelerator Woman has all the benefits from the Xcelerator Technology and has an exclusive look with a front lever of 18-carat gold and a stylish colour combination. The binding has two different flexors so that it can be used for both classic and skate style.



The wide housing gives you **optimal transmission of power** from boot to ski, and great balance in every kick.

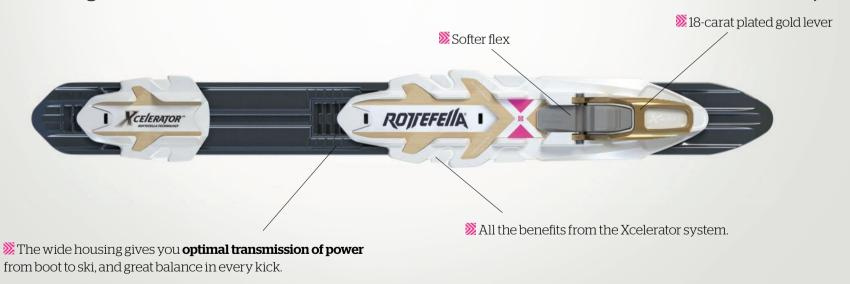




Xcelerator Woman

A racing binding designed exclusively for women

Xcelerator Woman has all the benefits from the Xcelerator Technology and has an exclusive look with a front lever of 18-carat gold and a stylish colour combination. The binding has two different flexors so that it can be used for both classic and skate style.






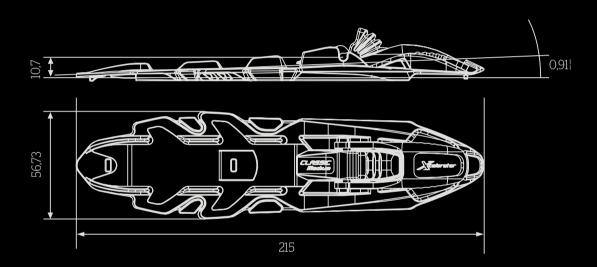






Technical specifications





Product	Weight	Length	Width	Shoe size
Xcelerator Woman	185 g	215 mm	56,7	36-52







- >> 18-carat gold-plated lever
- 💥 18-carat gold-plated NIS key
- Soft Skate and Classic flexor included
- Description of the classic and skate
- **Sift** item





Xcelerator Accessories



Xcelerator InsolesInsoles constructed to maximise power transmission.



Rottefella FlexorAdjust your kick to performance and snow conditions.



Xcelerator HandlesGet a better grip with broader handles and personalise the locking mechanism with one of three colours.



Xcelerator Skate SpacerConvert your classic skis to skate with Skate Spacer.

Assortment

Product	EAN	Part number	Box qty.
Xcelerator Women	7036370001180	10200130	5





Xcelerator Junior

For the champions of tomorrow

Xcelerator Junior is the binding for young, ambitious skiers. It incorporates the same unique technology as Xcelerator for adults, including low weight, interchangeable flex and precision locking mechanism.







Xcelerator Junior

For the champions of tomorrow

Xcelerator Junior is the binding for young, ambitious skiers. It incorporates the same unique technology as Xcelerator for adults, including low weight, interchangeable flex and precision locking mechanism.





Signature edition

The Xcelerator Junior Signature edition has the signature of **Marit Bjørgen** and the same benefits as the binding Marit uses. The binding offers options to adapt to the unique skier, secures contact between the skier and the surface and offers great support.

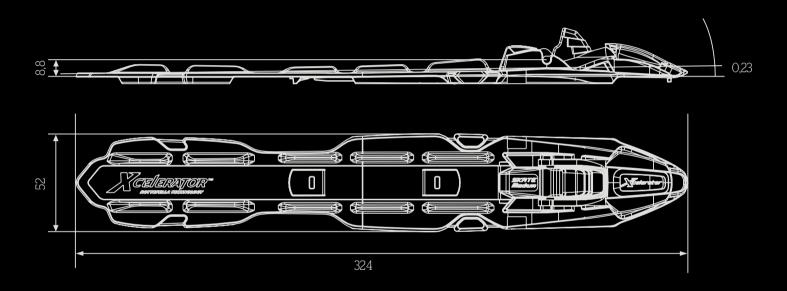
Personalise the locking mechanism with one of three colors, to make your skis stand out stand out from the rest.







Technical specifications



Product	Weight	Length	Width	Shoe size	
Xcelerator Junior	198 g	323 mm	52	36-39	





- Easy to open
- One size fits all
- **>> Optimal** contoll
- **32** Gift item







Xcelerator Accessories



Xcelerator InsolesInsoles constructed to maximise power transmission.



Rottefella FlexorAdjust your kick to performance and snow conditions.



Xcelerator HandlesGet a better grip with broader handles and personalise the locking mechanism with one of three colours.

Assortment

Product	EAN	Part number	Box qty.
Xcelerator JR Skate Bulk	7036370002224	10200186	10
Xcelerator JR Classic Bulk	7036370002248	10200188	10
Xcelerator JR Skate Bjørgen Edition	7036370001128	10200119	5
Xcelerator JR Classic Bjørgen Edition	7036370001135	10200120	5





Rottefella Accessories

Rottefella develops accessories and services related to bindings









Rottefella Key

The intelligent tool

Rottefella key is the tool that makes adjusting the bindings backwards and forwards on the Rottefella NIS system a very simple task. Both the skiing experience and the characteristics of the kick/glide zone alter, depending on where you are positioned on your skis.



Uniquely tailored to its bindings

More satisfied customers = increased profit. With Rottefella accessories, your customers will benefit from the full potential afforded by the bindings - generating increased margins for the retailer/distributor.



Flex Classic:

All Rottefella race and Performance bindings are delivered with a medium flex (black). Switching to a softer flex (light grey) will make it easier to bring the ski forward after the kick. In particular, people with low weight and smaller feet will benefit from changing to a softer flex. A hard flex (dark grey) will make the ski more responsive, and can be used in terrain where there is a lot of doublepoling.



The flexor will wear out and should be replaced regularly to maintain its function.



Uniquely tailored to its bindings

More satisfied customers = increased profit. With Rottefella accessories, your customers benefit from the full potential afforded by the bindings - and generate increased margins for the retailer/distributor.



Flex Skate:

All Rottefella race and Performance bindings, except Xcelerator Woman edition, are delivered with a medium flex (black). By switching to a softer flex (light grey), the pressure on the front of the ski is reduced, which will prevent the skis from digging into loose snow. A hard flex (dark grey) will bring the ski back more quickly after the kick and will also increase the pressure exerted on the snow. Suitable for hard-packed snow.



The patented DualFlexorTM
System is designed specifically for all our skate bindings. This unique system helps to keep the ski in a balanced, horizontal position when it is pulled back or. or retrieved after each stride





Uniquely tailored to its bindings

More satisfied customers = increased profit. With Xcelerator accessories, your customers benefit from the full potential afforded by the bindings - and generate increased margins for the retailer/distributor.



Xcelerator Handles:

To make it easier to open Xcelerator products, a grip can be mounted on the open/close mechanism. This will be especially useful for customers who use large gloves/mittens, or children that need a better grip.







Uniquely tailored to its bindings

More satisfied customers = increased profit. With Xcelerator accessories, your customers benefit from the full potential afforded by the bindings - and generate increased margins for the retailer/distributor.



The Xcelerator Skate Spacer fits the Xcelerator skate binding. The spacer slides onto the NIS plate and is placed in the correct position using the NIS key. Then, the binding slides right onto the spacer. To achieve the best possible kick, it is important that the skier is in balance on the ski. Spacers help to lower the heel so that the skier is in a more neutral position over the ski. A more neutral position makes the glide feel better. A spacer will have an especially significant impact in cold conditions with poor glide.









Rottefella Key

- Move binding to personlise your performance
- **Measure** temperature
- **>>** LED light

Flexor

Increase your kick

Handles

>>> Personalise your bindings, easy lift

Mounting plate

>>> Full access to the Xcelerator binding system

Skate Spacer

Magnetic Adjustable to terrain conditions, increased skating performance.

Assortment

Product	EAN	Part number	Box qty
Rottefella Key Display	7036370002354	40800028	15
Xcelerator Skate Flex hard	7036370001296	40800015	1
Xcelerator Skate Flex medium	7036370000268	40800004	1
Xcelerator Skate Flex soft	7036370001272	40800013	1
Xcelerator Classic Flex hard	7036370001302	40800016	1
Xcelerator Classic Flex medium	7036370000251	40800003	1
Xcelerator Classic Flex soft	7036370001289	40800014	1
Xcelerator Handles	7036370001531	40800018	1
Xcelerator Mounting plate Black	7036370001685	40800019	20
Xcelerator Mounting plate Magenta	7036370001630	40800021	20
Xcelerator Skate Spacer	7036370000275	40800005	1

















Xcelerator Insoles Skate

Taking our technology one step further

Optimise skiing performance with **Rottefella Xcelerator Insoles.** The insoles optimise power transmission from skier to snow. With low heel position for better balance and unique side support to prevent fatigue.





Xcelerator Insoles Skate

Taking our technology one step further

Optimise skiing performance with **Rottefella Xcelerator Insoles.** The insoles optimises power transmision from skier to snow. With low heel position for better balance and unique side support to prevent fatigue.

Xcelerator Insoles - Skate:

The Xcelerator Skate Insole is designed to help you ski faster. Its features are tailored for cross-country skate skiing and are rooted in the Rottefella philosophy that a neutral foot position gives better balance by placing the hips forward, enabling maximum utilisation of core muscle power. The unique anti-bacterial Aureright closed-cell breathable foam efficiently transports moisture away from the skin, while the ergonomically designed full-length power plate provides the necessary stability and power transmission. The Xcelerator Skate Insole is trusted by top athletes for maximum power transmission in every kick – with it, you can top your previous best!







Xcelerator Insoles Skate

- >>> Better balance
- **>> Optimal** position
- >>> Torsional stiffness
- Size: 36/37, 38/39, 40/41, 42/43, 44/45, 46/47
- **3** Gift item

Assortment

Product	EAN	Part number	Box qty.
Xcelerator Insole Skate 36-37	7036370001401	50100002	5
Xcelerator Insole Skate 38-39	7036370001418	50100002	5
Xcelerator Insole Skate 40-41	7036370001425	50100002	5
Xcelerator Insole Skate 42-43	7036370001432	50100002	5
Xcelerator Insole Skate 44-45	7036370001449	50100002	5
Xcelerator Insole Skate 46-47	7036370001456	50100002	5







Xcelerator Insoles Classic

Taking our technology one step further

Optimise skiing performance with **Rottefella Xcelerator Insoles.** The insoles optimise power transmission from skier to snow. With low heel position for better balance and unique side support to prevent fatigue.





Xcelerator Insoles Classic

Taking our technology one step further

Optimise skiing performance with **Rottefella Xcelerator Insoles.** The insoles optimises power transmision from skier to snow. With low heel position for better balance and unique side support to prevent fatigue.

Xcelerator Insoles - Classic:

The Xcelerator Classic Insole is designed to help you ski faster. The features are tailored for cross-country classic skiing and are rooted in the Rottefella philosophy that a neutral foot position gives better balance by placing the hips forward, enabling maximum use of core muscle power. The unique anti-bacterial Aureright closed-cell breathable foam efficiently transports moisture away from the skin, helping you to stay warm, while the ergonomically designed ¾-length PowerPlate provides the necessary stability and power transmission. The comfort plus zone under the forefoot further enhances stability and maximises comfort, and the specially constructed Powergrip under the toes gives better grip and kick control for peak performance. The Xcelerator Classic Insole is trusted by top athletes for maximum power transmission in every kick - with it, you can top your previous best!







Xcelerator Insoles Classic

- >>> Better balance
- **>> Optimal position**
- **More** power
- Size: 36/37, 38/39, 40/41, 42/43, 44/45, 46/47
- **3** Gift item

Assortment

Product	EAN	Part number	Box qty.
Xcelerator Insole Classic 36-37	7036370001463	50100003	5
Xcelerator Insole Classic 38-39	7036370001470	50100003	5
Xcelerator Insole Classic 40-41	7036370001487	50100003	5
Xcelerator Insole Classic 42-43	7036370001494	50100003	5
Xcelerator Insole Classic 44-45	7036370001500	50100003	5
Xcelerator Insole Classic 46-47	7036370001517	50100003	5







Rottefella Insoles Touring

Taking our technology one step further

Optimise skiing performance with **Rottefella Insoles.** The insoles optimise power transmission from skier to snow. With low heel position for better balance and unique side support to prevent fatigue.





Rottefella Insoles Touring

For better energy transmission

Rottefella Touring Insole is designed to improve the skiing experience, and to avoid tired and cold feet during a long day in the outdoor.

X Rottefella Insoles Touring:

The unique anti-bacterial Aureright breathable foam efficiently transports moisture away and helps keep you warmer, while the ergonomically designed ¾ length PowerPlate provides the flexibility and stability you need. The comfort plus zone under the forefoot helps to stabilise and improve comfort to a maximum. The insole has a full layer of reflective insulation fabric, making it extra warm on cold days. Extra support in the heel part helps to keep you less fatigued and increases the joy of skiing, throughout the winter.





- **>>** Better balance
- Less fatigue
- **Warm and dry**
- **Size: 36-47**
- **Sift** item

Assortment

Product	EAN	Part number	Box qty.
Rottefella Insole Touring 36-37	7036370001340	50100001	5
Rottefella Insole Touring 38-39	7036370001357	50100001	5
Rottefella Insole Touring 40-41	7036370001364	50100001	5
Rottefella Insole Touring 42-43	7036370001371	50100001	5
Rottefella Insole Touring 44-45	7036370001388	50100001	5
Rottefella Insole Touring 46-47	7036370001395	50100001	5









Part of a healthy and active lifestyle

In order to satisfy an ever-increasing throng of leisure-time skiers who want to get more pleasure from their skiing activities, Rottefella has developed the Performance ski binding, with models adapted for both skating and classic style.





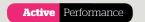
Part of a healthy and active lifestyle

In order to satisfy an ever-increasing throng of leisure-time skiers who want to get more pleasure from their skiing activities, Rottefella has developed the Performance ski binding, with models adapted for both skating and classic style.

The binding features a simple, **user-friendly** opening and closing mechanism.

O ROTEFEILA D X O ROTEFEILA D X





Part of a healthy and active lifestyle

In order to satisfy an ever-increasing throng of leisure-time skiers who want to get more pleasure from their skiing activities, Rottefella has developed the Performance ski binding, with models adapted for both skating and classic style.





Part of a healthy and active lifestyle

In order to satisfy an ever-increasing throng of leisure-time skiers who want to get more pleasure from their skiing activities, Rottefella has developed the Performance ski binding, with models adapted for both skating and classic style.

The binding features a simple, **user-friendly** opening and closing mechanism.

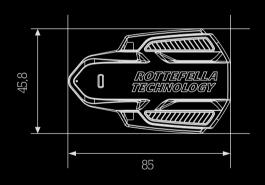


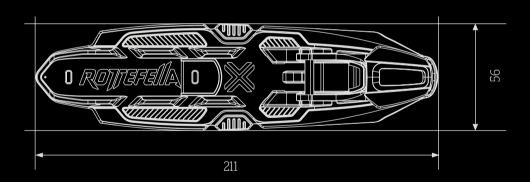


Technical specifications









Product	Weight	Length	Width	Shoe size	
Performance Skate	190 g	296 mm	56 mm	36-52	
Performance Classic	190 g	296 mm	56 mm	36-52	



- Doptimum grip and glide with the Rottefella NIS-system
- Market Ma
- Wide housing for optimal balance



Rottefella Accessories



Rottefella InsolesInsoles constructed to maximise power transmission.

Performance assortment

Product	EAN	Part number	Box qty.
Performance Skate Black Bulk	7036370002071	10200164	10
Performance Skate White Bulk	7036370002187	10200181	10
Performance Classic Black Bulk	7036370002088	10200165	10
Performance Classic White Bulk	7036370002194	10200182	10





Rottefella Touring Auto

For short trips in the woods or longer tours in the mountains

Rottefella Touring Auto is an automatic binding for shorter or longer trips. Easy to use, it provides the support needed for cross-country skiing at all levels.





Rottefella Touring Auto

For short trips in the woods or longer tours in the mountains

Rottefella Touring Auto is an automatic binding for shorter or longer trips. Easy to use, it provides the support needed for cross-country skiing at all levels.





Rottefella Touring Auto

For short trips in the woods or longer tours in the mountains

Rottefella Touring Auto is an automatic binding for shorter or longer trips. Easy to use, it provides the support needed for cross-country skiing at all levels.





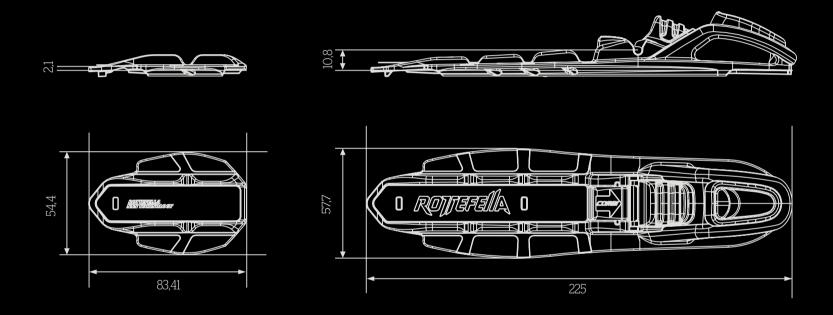
Rottefella Touring Auto

For short trips in the woods or longer tours in the mountains

Rottefella Touring Auto is an automatic binding for shorter or longer trips. Easy to use, it provides the support needed for cross-country skiing at all levels.







Product	Weight	Length	Width	Shoe size
Touring Auto	280 g	225 mm	57,7	36-52





Sales arguments

- 💥 Optimum adhesion and glide with the Rottefella NIS system
- 💥 Easy enter Easy exit with Stepin function
- **Section** Gives optimal control and stability
- >>> For Classic and Skating performance



Rottefella Accessories



Rottefella InsolesInsoles constructed to maximise power transmission.

Rottefella Touring Auto assortment

Product	EAN	Part number	Box qty.
Rottefella Touring Auto Combi Silver Bulk	7036370002279	10200191	10
Rottefella Touring Auto Combi Black Bulk	7036370002293	10200193	10
Rottefella Touring Auto Classic Silver Bulk	7036370002316	10200195	10
Rottefella Touring Auto Classic Black Bulk	7036370002330	10200197	10



Rottefella Basic

An affordable, automatic step-in binding

Step-in binding for those who want an easy-to-use binding for their touring skis.



>> A good solution for anyone that does not ski on a regular basis but needs a binding that is **easy to step into and easy to open.**





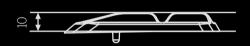
Rottefella Basic

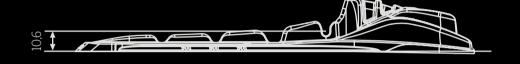
An affordable, automatic step-in binding

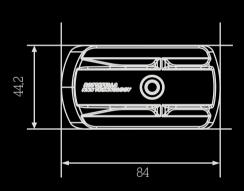
Step-in binding for those who want an easy-to-use binding for their touring skis.

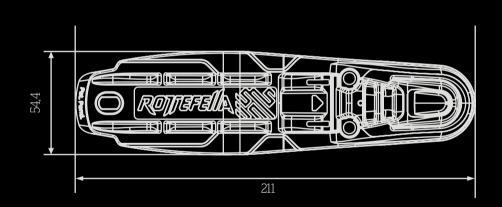












Product	Weight	Length	Width	Shoe size
Rottefella Basic	280 g	211 mm	54,5	36-52



Sales arguments

- Step in system
- Wide housing for optimal balance
- >>> Fits all shoes







Rottefella Accessories

Rottefella InsolesInsoles constructed to maximise power transmission.









Rottefella Basic assortment

Product	EAN	Part number	Box qty.
Rottefella Basic White/Grey Bulk	7036370001791	10200140	10
Rottefella Basic Balck/White Bulk	7036370001838	10200150	10



Rottefella Start concept

Designed for children - on their premise





Rottefella Start

Created for those experiencing the first joy of skiing

The binding is designed for children on their premise and developed to give the young a sense of achievement - both at play and on the nursery slopes.








Rottefella Start

Created for those experiencing the first joy of skiing

The binding is designed for children on their premise and developed to give the young a sense of achievement - both at play and on the nursery slopes.






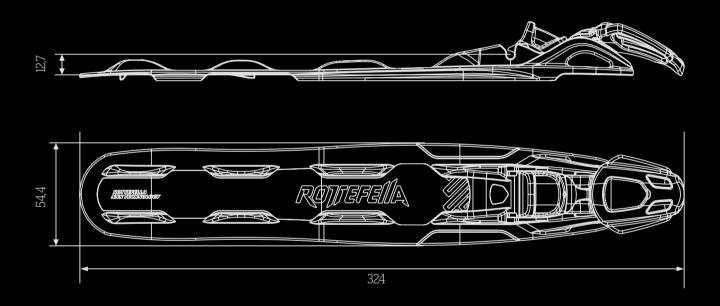
Rottefella Start

Created for those experiencing the first joy of skiing

The binding is designed for children on their premise and developed to give the young a sense of achievement - both at play and on nursery slopes.







Product	Weight	Length	Width	Shoe size
Rottefella Start	185 g	319 mm	54	25-39



Sales arguments

- **>> Easy Enter Easy Exit**
- XX Control and stability give maximum pleasure
- Easy to open, even for small hands



Rottefella Accessories







Let the kids choose which handle they wish to personalise their bindings with.

Available as a Disk Display, including 32 assorted colourful handles



Rottefella Insoles

Insoles constructed to maximise power transmission and better balanse.

Rottefella Start assortment

Product	EAN	Part number	Box qty.
Rottefella Start Black	7036370001784	10200157	10
Rottefella Start Color	7036370001692	10200158	10
Rottefella Start Mountingplate	7036370001777	40800022	20
Rottefella Start Handles	7036370001876	40800020	32





Rottefella Back Country Auto

User-friendly and easy-to-operate

User-friendly, easy-to-operate binding. Convenient automatic step-in design closes with an audible click and releases with ski-pole pressure.






Rottefella Back Country Auto

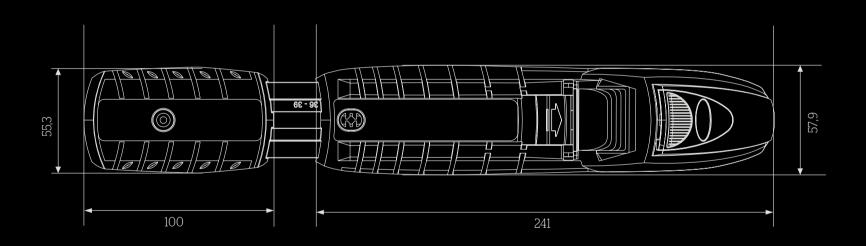
User-friendly and easy-to-operate

User-friendly, easy-to-operate binding. Convenient automatic step-in design closes with an audible click and releases with ski-pole pressure.



% The wide steering plate - 56 mm - gives **excellent stability** and ski control, which are features that are very important when skiing in variable snow conditions.





Product	Weight	Length	Width	Shoe size
Rottefella BC Auto	430 g	242 mm	57,9	36-52





Rottefella Back Country Manual

Suitable for use in rough terrain

A functional and reliable binding equipped with a sturdy manual opening and closing mechanism





Rottefella Back Country Manual

Suitable for use in rough terrain

A functional and reliable binding equipped with a sturdy manual opening and closing mechanism

The binding is ideal for use in rough terrain and in variable snow conditions. **Easy to enter and exit.**Also suitable for use on cross-country ice skates.





Rottefella Back Country Manual


Suitable for use in rough terrain

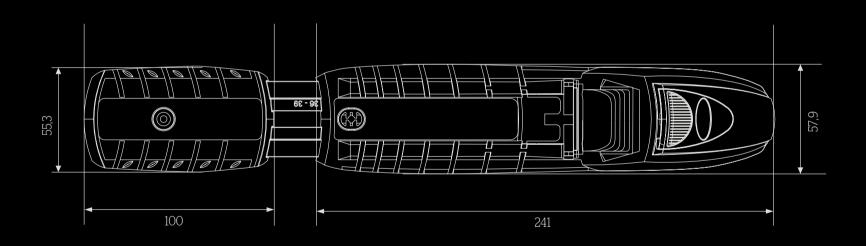
A functional and reliable binding equipped with sturdy manual open and close mechanism

The binding is ideal for use in rough terrain and in variable snow conditions. **Easy to enter and exit.**Also suitable for use on cross-country ice skates.



% Combined with the 56-mm-wide binding plate, it offers **maximum stability** and ski control.





Product	Weight	Length	Width	Shoe size
Rottefella BC Manual	530 g	242 mm	57,9	36-52





Rottefella Back Country Magnum

For the most demanding conditions

Increased steering plate gives a maximum contact area between boot sole, binding plate and ski.





Rottefella Back Country Magnum

For the most demanding conditions

Increased steering plate gives a maximum contact area between boot sole, binding plate and ski.

With a **wide-wing** profile derived from cross-country racing bindings, the magnum features an extra-wide 67-mm contoured steering plate.





Rottefella Back Country Magnum

For the most demanding conditions

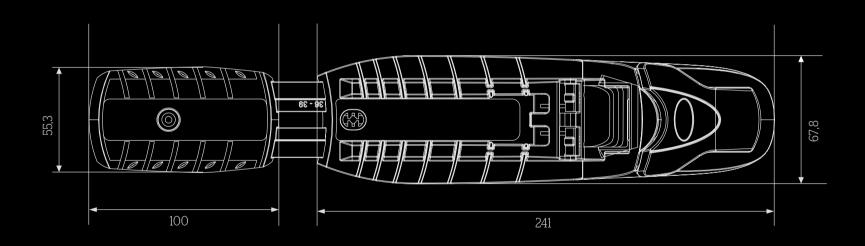
Increased steering plate gives a maximum contact area between boot sole, binding plate and ski.

With a **wide-wing** profile derived from cross-country racing bindings, the magnum features an extra wide 67mm contoured steering plate.



Can also be used on skis with a width of minimum 52 mm.





Product	Weight	Length	Width	Shoe size
Rottefella BC Magnum	530 g	242 mm	68	36-52



Sales arguments

Rottefella Back Country Auto

- Step-in binding
- **>> High stability**
- **Reliable in variable snow conditions**

Rottefella Back Country Manual

- **Sturdy** manual closing mechanism
- **>> High stability**
- Designed for skis and ice-skates

Rottefella Back Country Magnum

- **>>** Extra wide for extra stability
- **Sturdy** manual closing mechanism
- **%** Reliable in variable snow conditions

Rottefella Back Country assortment

Product	EAN	Part number	Box qty.
Rottefella BC Auto bulk	7036370002101	10200175	10
Rottefella BC Manual bulk	7036370002125	10200177	10
Rottefella BC Magnum bulk	7036370002149	10200179	10



Rottefella Accessories



Rottefella Insoles Insoles constructed to maximise power transmission and better balanse.

Rottefella Norwegian technology for faster skiing